

## S280, RUBK & MUBK Rhino-Rack - U-Bolt Kit

Place these instructions in the vehicle's glove box after installation is complete.

Important: Please read these instructions carefully prior to installation. Please refer to your fitting instruction to ensure that the roof racks are installed in the correct locations. Check the contents of kit before commencing fitment and report any discrepancies.

For Roof Rack systems which are mounted in fixed positions or where the standard supplied U-bolt kit is not utilised, the base of the transport box may be re-drilled in alternative locations to provide correct mounting points which match the profile or distance between the crossbars.

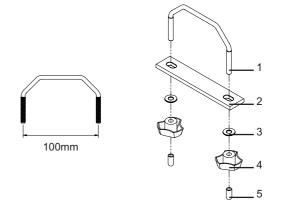
## **U-Bolt Kits**

Parts List

1

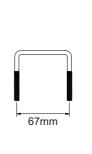
# S280 - Rhino Sportz & Rola Sports Cross Bar

Item	Component Name	Qty.	Part No.
1	M6 x 100mm U-Bolt	4	C005
2	125mm x 128mm x 5mm U-Bolt Plate	4	C008
3	1/4" x 3/4" Flat Washer	8	W025
4	M6 Plastic Knob	8	N008
5	Plastic Tip	8	C310
6	Fitting Instruction	1	RS31

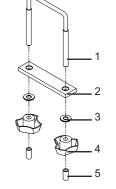


### RUBK - Suit Rhino-Rack, Rhino Mont Blanc & Suparax Cross Bar Parts List Item Component Name Part No. Qty. M6 x 67mm U-Bolt Λ C004

			0004
2	86mm x 20mm x 5mm U-Bolt Plate	4	C007
3	1/4" x 3/4" Flat Washer	8	W025
4	M6 Plastic Knob Nut	8	N008
5	Plastic Tip	8	C310
6	Fitting Instruction	1	RS31



40mm



#### MUBK - Suit Mont Blanc, Carac, Thule & Atera Cross Bar Parts List Component Name Qty. Item Part No. M6 U-Bolt 4 C064 1 European Bar "U" Adaptor Block 2 4 M083 3 M6 x 16mm x 1.6mm Flat Washer 8 W031 4 M6 Plastic Knob 8 N008 5 **Fitting Instruction RS31** 1

Rhino-Rack 3 Pike Street, Rydalmere, NSW 2116, Australia. (Ph) (02) 9638 4744 (Fax) (02) 9638 4822

Document No: RS-31 Prepared By: Sheila Oliveira Authorised By: Gary England

Issue No: 02 Issue Date: 24/11/2003

These instructions remain the property of Fetovu Pty Ltd T/as Rhino-Rack and may not be used or changed for any other purpose than intended.